portable

flue gas

monitoring





Combustion & Environmental Monitoring

LANCOM III

the world's most versatile portable flue gas analyzer

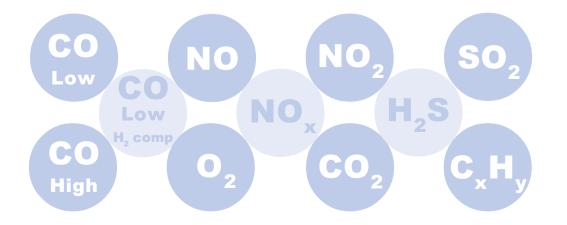


The new Lancom III is now firmly established at the forefront of portable flue gas analyzer technology.

In excess of two thousand Lancom analyzers are in use today, in a wide range of applications - all subjected to very different measurement conditions.

Features & Benefits

- Monitoring of up 17 measurement parameters one instrument to meet all requirements
- Up to 9 simultaneous gas measurements *user selectable*
- Weighs only 6kg (13lbs) easily carried around plant
- Robust, industrial design for daily use in the harshest plant environments
- Integral printer instant record of measurement readings
- Wake and Sleep, semi-continuous operation mode for periodic unattended operation
- Range of user selectable options *ideally matched to application requirements*
- Data acquisition & analysis software *capture, manipulate, and report data on your PC*
- Simple field upgrade *add features and options as and when required*
- Meets US EPA CTM 034 reference method report generation to recognized standards



Measurement Specifications

Sensor	Standard Range	Max. Range [#]	Accuracy	Resolution
Oxygen, O ₂	0 to 25.0 % Vol.	0 to 30.0 % Vol.	±1 %	± 0.1 % Vol.
Carbon Monoxide, CO (low)	0 to 2 000 ppm	0 to 10 000 ppm	±2 %*	±1 ppm
$CO(H_2)$ compensated	0 to 2 000 ppm	0 to 4 000 ppm	±2 %*	±1 ppm
Carbon Monoxide, CO (high)	0 to 4 %	0 to 10 %	±2 %*	±1 ppm
Sulphur Dioxide, SO_2	0 to 2 000 ppm	0 to 5 000 ppm	±2 %*	±1 ppm
Nitric Oxide, NO	0 to 1 000 ppm	0 to 5 000 ppm	±2 %*	±1 ppm
Nitrogen Dioxide, NO_2	0 to 100 ppm	0 to 1000 ppm	±2 %*	±1 ppm
Hydrogen Sulphide, H ₂ S	0 to 200 ppm	0 to 1 000 ppm	±2 %*	±1 ppm
Carbon Dioxide, CO ₂ **	0 to 25.0 % Vol.	-	± 0.5 % Vol	±0.1 % Vol.
Hydrocarbons	0 to 5.0 % Vol. (Application dependent)			
Flue Gas/Ambient Temperature	Measured			
Draft	± 51 cm / 20 " Water Gauge ***			
Flow (velocity)	1 to 50 m/s		0.0.0	
Note: Special ranges are available				
*Calibration per CTM034 or LAND factory procedure			11-1	
**True measurement if sensor fitted (calculated if not)				
***Reduced to ± 26 cm / 10 "Water Gauge when used with flow probe				
[#] Operating at maximum possible range may affect sensor life and accuracy				

Combustion & Environmental calculations

Combustion efficiency

Excess Air

- Loss
- CO (where no sensor fitted)
 Total NOx
- Oxygen normalization
- Wet or dry basis
- Automatic conversions ppm, mg/m³, lb/mmBtu, ng/J

Sensor Types

Lancom analyzers use the following sensors in order to measure gas concentration levels.

Sensor Type	Gas
Electrochemical	CO Low, CO High, CO Low $\rm H_2$ compensated, $\rm O_2, NO, NO_2, SO_2$ and $\rm H_2S$
Infrared	CO ₂
Pellistor/Catalytic	$C_{x}H_{y}$



Convenient catchpot - visible and accessible

The side-mounted catchpot is both fully protected and highly visible for rapid checking, removal and emptying.



Instant record of measurement data

The built-in thermal printer provides an immediate record of the measurement data. All essential information including date and time are printed.

LONFIELD POWER STATION BOILER NO 2 MAIN SITE					
Type of fuel: Light Fuel Oil Dry analysis O ₂ normalisation: off					
Date: 05.08.02 Time: 10:23					
T ambient T gas Tg - Ta	:	266	С		
CO SO ² NO ² C2 CXHX H2S CO ² NOX	:	2055 105 43 272 1.71 0.65 742 14.3 315	ppm ppm % ppm %		
Velocity Flue Temp. Flow	: : :	3.0 266 36	m/s C cu.m/hr		
efficiency loss excess air water O ₂ norm	:	0.0	ale ale ale		
SAMPLE POINT E34B					

Flue gas & ambient temperature

The analyzer takes a direct thermocouple temperature measurement of the flue gas, and has an ambient temperature sensor fitted.

These are required for making accurate combustion efficiency calculations.



Easy access sensors

Each sensor is installed in its own unique position. Replacing a sensor is a simple process and will take only a few minutes. Unclip the side panel for access, swap the sensor and re-calibrate.

leading the way


Direct CO₂ Measurement capability

New micro-sensor technology used in the Lancom III, enables direct measurement of CO_2 in flue gas.

The combination of this revolutionary CO_2 sensor with the measurement capability offered by the flow probe, can give quantitative information on greenhouse gas emission.

Backlit LCD user interface

The analyzer is fitted with a full function, sealed alpha-numeric backlit LCD and user interface.



Automatic Sensor Protection

Auto Purge of sensors on system shutdown Clears system of corrosive flue gases.

CO overrange protection

Automatically purges low CO sensor and switches to high range measuring mode, if high levels of CO are encountered.

Straightforward servicing

Service is simple via the menu driven software.

Self diagnostic checks are run continuously on sensor life and calibration status together with battery life.

Clip-in filters - visible and quick to change

The chemical and particulate filters are mounted on the side of the instrument. Visible inspection and replacement is straightforward. The rugged case design protects all components from damage.



Long life rechargeable battery

Rechargeable batteries give up to 8 hours continuous operation. A power supply cable is is supplied for mains power operation and battery recharging.

Setup and measure within minutes

Simply switch on, an automatic zero calibration is performed by the analyzer. Plug in the sample probe and take real-time gas readings in a matter of minutes.

in portable flue gas monitoring

Selecting the analyzer

The following features are standard on all instruments:

- Standard Sample Probe
- Built-in Thermal Printer
- Data Logging
- RS 232 or RS 422 Serial Communications Interface
- Carrying Case

The user selects which gases (between 3 and 9) and options are required.

Options & Accessories

- Draft Measurement internal stack pressure in hPa or inches water gauge
- Flow Measurement flue gas velocity, flow rate and mass emissions rate
- Smoke Measurement readings to Bacharach smoke scales
- Range of Sample Probes Smoke, Flow, DrySampler* and High Temperature
- Insight Data Acquisition Software system *simple-to-use WindowsTM reporting software*
- Analogue outputs (12 current loops, independently user configurable)
- Wake and Sleep facility (Semi-continuous monitoring) cyclical measurement
- Dual language display options English, French, German, Italian, Spanish & Polish

*US Patent No. 6782767

Sample Probes



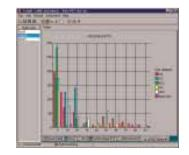
A wide range of sample probes suitable for specific application and measurement requirements are available. *Request Information ref. PDS 198*

Wake and Sleep

Semi-continuous monitoring can be achieved by cyclically sampling and logging gas concentrations over a period of time. This is achieved by alternate 'wake' and 'sleep' phases. User settings include wakeup interval, number of samples between wakeup, sample interval and first wakeup.

Insight - Data Acquisition & Analysis Software

Insight is a WindowsTM based data acquisition software program, used for logging measurement data directly from a Lancom portable analyzer.



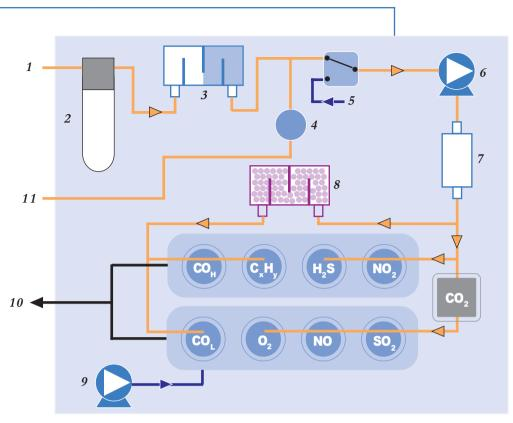
Data can be analyzed either in real time or during review of stored data.

A range of statistical and graphical tools, allow the user to perform measurements, manipulate data, present and print data.

Request Information ref. PDS 205



How the analyzer works ?



Key

1. Sample Gas Inlet

- 2. Water Catchpot
- 3. Particulate Filter
- 4. Pressure Sensor
- 5. Air Input
- 6. Sample Pump
- 7. Expansion Chamber
- 8. Chemical Filter
- 9. Purge Pump
- 10. Exhaust
- 11. Flow Probe Inlet



View showing measurement sensors

Integral sample conditioning

The gas sample is drawn into the analyser via a sample probe and hose connected to the input connection on the front panel of the analyser. The sample enters the water catchpot where residual water is removed. The sample gas is then passed through a 0.1 micron particulate filter.

Filtering out damaging chemicals - prolonging sensor life

After removing flow and pressure variations in the sample flow, the gas is routed to the sensor manifolds. To ensure that the CO and $C_x H_y$ sensors are not poisoned by other gases in the sample, it is fed through a chemical filter prior to being routed to these sensors. This action ensures longer sensor life and higher accuracy.

Sensor protection

To protect the CO_{Low} sensor from high levels of CO (normally levels >2000ppm), a dedicated purge pump is automatically triggered which blows ambient air to protect the sensor ensuring optimum recovery time and maximum sensor life.

Sensor accuracy and longevity

To maintain sensor integrity, they are purged with fresh air each time the analyzer is switched on or off. For accuracy they are calibrated on 'switch on' with ambient air.

Further Information

ΠK

Land Instruments International Stubley Lane, Dronfield S18 1DJ Telephone: +44 (0) 1246 417691 Facsimile: +44 (0) 1246 290274 E-Mail: combustion.info@landinst.com Web: www.landinst.com

U.S.A.

Land Instruments International 10 Friends Lane Newtown, PA 18940-1804 Telephone: +1 215 504 8000 Toll Free: (in USA) 800 523 8989 Facsimile: +1 215 504 0879 E-Mail: combsales@landinstruments.net Web: www.landinstruments.net

Italy

Land Instruments Srl Via dell'Industria, 2 20037 Paderno Dugnano, Milano Telephone: +39 02 91 08 0020 Facsimile: +39 02 99 04 0418 E-Mail: info@landinst.it Web: www.landinst.it

France

Land Instruments Sarl 7 Parc des Fontenelles 78870 Bailly Telephone: +33 (0)1 30 80 89 20 Facsimile: +33 (0)1 30 80 89 21 E-Mail: combustion@landinst.fr Web: www.landinst.fr

Poland

Land Instruments Sp. z o.o. ul. Michalowskiego 5/2 31-126 Krakow Telephone: +48 (0) 12 632 82 62 Facsimile: +48 (0) 12 632 24 74 E-Mail: land@land.com.pl Web: www.land.com.pl

Mexico

Land Instruments International Av. Horacio 1132 Planta Baja "B" Col. Polanco, D.F. 11550 Telephone: +52 (0) 55 5281 1165 Facsimile: +52 (0) 55 5281 5364 E-Mail: ventas@landinstruments.net



www.landinst.com

Specifications

Display	Full function alphanumeric/graphic LCD
	with backlight
	40 x 8 Matrix Liquid Crystal
Keypad	Tactile membrane (integral with display)
	functions keys and cursors
Indicators	LED type for ON (Power), Stand-by,
	Service, Charge, Low Batt., Fault
Power Supply	95-265 V a.c. ±10%, 50-60 Hz, 30 Watts
	Rechargeable battery 2 x 6 V 4 Amp. hours
	Typical 8 hr. operation, dependent
	on options fitted
Ambient Temperature	-5 °C to 45 °C (+23 °F to 113 °F)
Case	Medium density blended polyethylene
Dimensions	453 x 120 x 245 mm (17.8" x 4.7" x 9.6 inches)
Weight	6 kg (13 lb)
0	
Standard Accessories	Integral water catchpot and filters
	Rechargeable lead acid battery (internal)
	Mains power supply cable
	Probe handle, Hose and Probe pipe
	(Lengths listed below under options)
	Carrying case
	Thermal printer
	Data logging
	Data logging
Options	
Min of 3 to max 9 gases in tot	al, from a selection of 9 gases
ē), 1.5, 2.0, 3.0m/1, 3.3, 5, 6.5, 10ft
0 1	Refer to Data Sheet Reference PDS198 for details
Hose length options - $3 \text{ m}/10$	5 5
11050 lengui opuolis - 5 m/ 10	

Draught Measurement Flow Measurement, probe length options - 0.7, 1.2, 2.2, 3.0 m/2.3, 3.9, 7.2, 9.8 ft Smoke Measurement, probe length options - 0.3, 0.75, 1.0 m/1, 2.4, 3.2 ft Insight Data Acquisition Software system - Refer to Data Sheet Reference PDS205 for details Analogue outputs (12 current loops, independently configurable) Wake and Sleep facility (Semi-continuous monitoring) Language display options

Continuous Product Development may make it necessary to change these details without notice



PDS 198 - LANCOM Sample Probes



PDS 205 - Insight Data Acquisition Software

Land Instruments International has a comprehensive range of Combustion and Environmental Monitoring Instrumentation.



Approval applies to products designed and manufactured in the UK

Approvalapplies in the USA